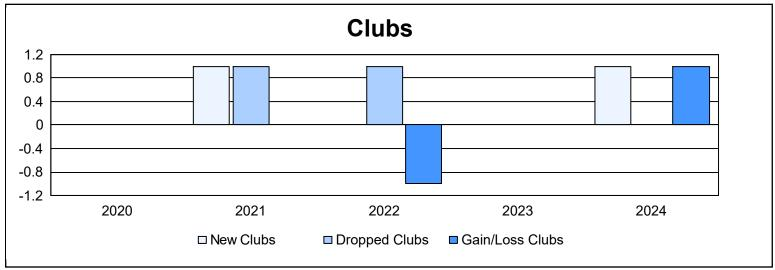
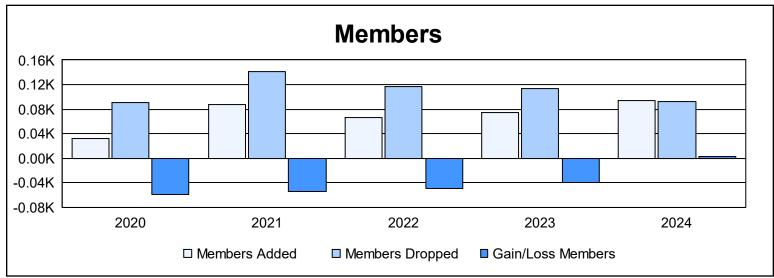
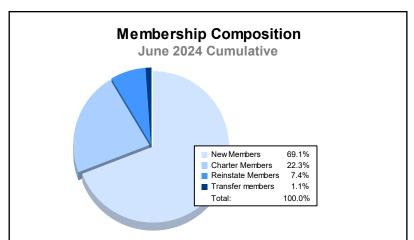
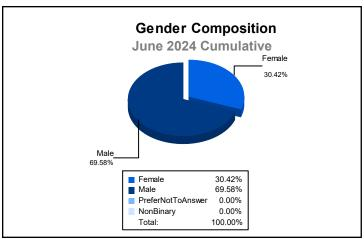
District 14 L As of June 2024 Cumulative

Year	New Clubs	Dropped Clubs	Gain/ Loss Clubs	New Members	Charter Members	Reinstate Members	Transfer Members	Total Member Added	Total Members Dropped	Gain/ Loss Members
2019-2020	0	0	0	29	0	1	2	32	91	-59
2020-2021	1	1	0	63	19	2	4	88	142	-54
2021-2022	0	1	-1	58	0	6	3	67	117	-50
2022-2023	0	0	0	52	0	7	15	74	114	-40
2023-2024	1	0	1	65	21	7	1	94	92	2
Average	0	0	0	53	8	5	5	71	111	-40









MBR0065 Page 2 of 2 8/14/2024 5:24:56PM